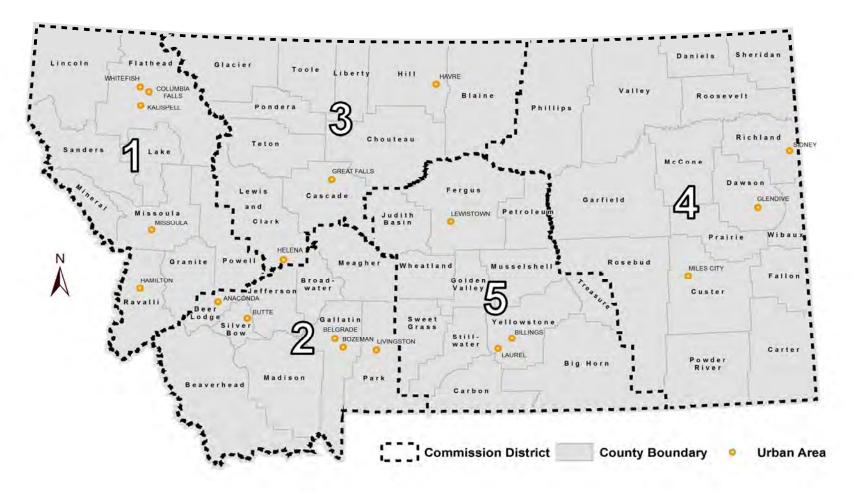





Districts







MONTANA PROJECTS ON THE TRE:

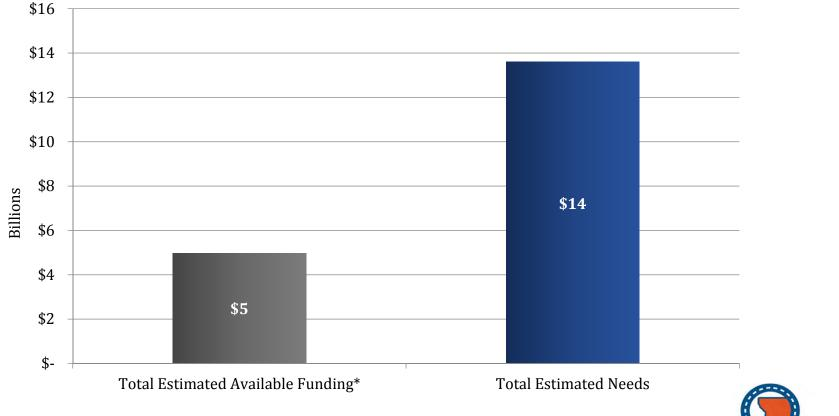
Culbertson-East: complete reconstruction currently underway between Culbertson and Bainville.

US 2 Culbertson: Major rehabilitation through the town of Culbertson-will include a storm drain system curb/gutter and sidewalk. (2022-2023)

Bainville-East Ph II: Adding 2 additional lanes (separated) between Bainville and the ND State Line. (No current funding solution)



Transportation Needs vs Funding Current 10-year Estimate 2018-2027

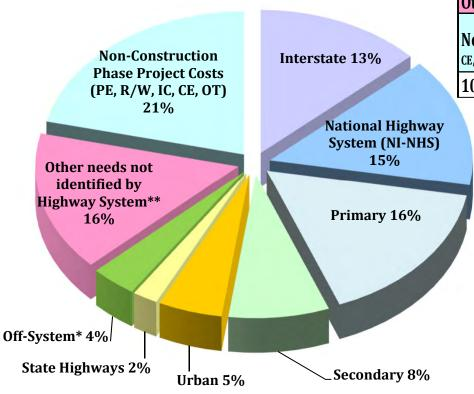


*Includes federal obligation limit plus state match minus IDC.



On the Road... Plan it...

2018 Transportation Needs Summary – 10 Year (cont'd.)



Highway System		2018
Interstate	\$	1,798,000,000
National Highway System (NI-NHS)	\$	1,987,000,000
Primary	\$	2,228,000,000
Secondary	\$	1,092,000,000
Urban	\$	694,000,000
State Highways	\$	273,000,000
Off-System	\$	497,000,000
Other needs not identified by Highway System	\$	2,149,000,000
Non-Construction Phase Project Costs (PE, R/W, IC, CE, OT)	\$	2,898,000,000
10-Year Total	ب \$	2,898,000,000
IV-ICAL IVIAL	Э	13,010,000,000



Agency Funding – Funding Sources &

Expenditures

MDT Funding of Expenditures (2018)

• State Special Revenue Funds

- Highways
 - Restricted/Non-restricted
- Aeronautics
 - Admin/Grants/Loans/Pavement Pres
- Other State Special
 - UCR
 - TransAde
 - DUI Prevention
 - FTA Local match

• Federal Special Revenue Funds

- FHWA
- FAA
- FTA
- NHTSA
- FMCSA

• Proprietary Funds

- State Motor Pool
- MDT Equipment
- Yellowstone Airport

Federal Special Revenue Fund 60% State Special Revenue Fund 36%

Proprietary

4%



State Special Revenue Accounts

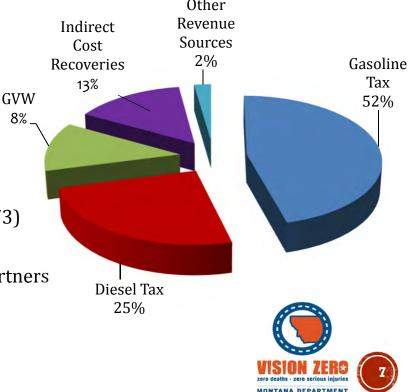
Highways (HSSRA)& Bridge and Road Safety Accountability (BaRSAA)

Constitutionally Restricted for:

- Payment of obligations incurred for construction, reconstruction, repair, operation and maintenance of public highways, streets, roads and bridges.
- Payment of county, city and town obligations on streets, roads and bridges.
- Enforcement of highway safety, driver education, tourist promotion and administrative collection costs.

• Primary Revenue Sources

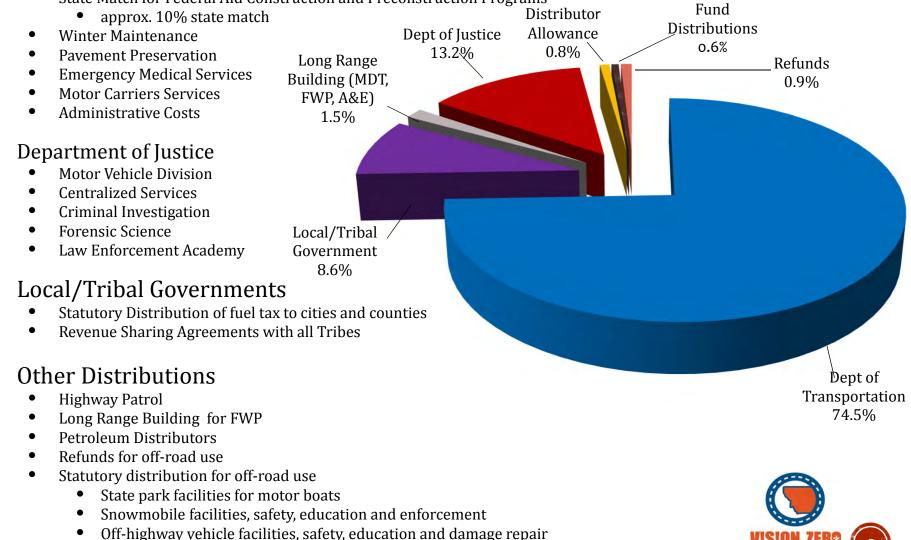
- Gasoline and Diesel Tax
 - \$0.31 per gallon of Gasoline
 - \$0.2875 per gallon of Diesel
 - Increase passed during the 2017 session (HB473)
- GVW Permits and Fees
- Cost Recoveries from Federal, Private and Local Partners



Agency Funding – Funding Sources & Expenditures

Users of State Special Revenue Accounts

- **Department of Transportation**
 - State Match for Federal Aid Construction and Preconstruction Programs



Aviation facilities and safety

